

# TPC Benchmark <sup>™</sup> TPCx-HS Full Disclosure Report DELL PowerEdge R720xd Using Suse SLES 11 SP3



First Edition

Submitted for review

March 9, 2015

Dell Inc. PowerEdge R720xd Server with Suse Linux Enterprise Server and Cloudera CDH

First Printing March 2015

All rights reserved. Permission is hereby granted to reproduce this document in whole or in part provided the copyright notice is included on the title page of each item reproduced.

Printed in U.S.A.

DELL believes that the technical, pricing and discounting information in this document is accurate as of its publication date. The performance information in this document is for guidance only. System performance is highly dependent on many factors including system hardware, system and user software, and user-application characteristics. Customer applications must be carefully evaluated before estimating performance. DELL does not warrant or represent that a user can or will achieve similar performance as expressed in this document.

THE TERMS AND CONDITIONS GOVERNING THE SALE OF DELL HARDWARE PRODUCTS AND THE LICENSING OF DELL SOFTWARE CONSIST SOLELY OF THOSE SET FORTH IN THE WRITTEN CONTRACTS BETWEEN DELL AND ITS CUSTOMERS. NO REPRESENTATION OR OTHER AFFIRMATION OF FACT CONTAINED IN THIS DOCUMENT INCLUDING BUT NOT LIMITED TO STATEMENTS REGARDING PRICE, CAPACITY, RESPONSE-TIME PERFORMANCE, SUITABILITY FOR USE, OR PERFORMANCE OF PRODUCTS DESCRIBED HEREIN SHALL BE DEEMED TO BE A WARRANTY BY DELL FOR ANY PURPOSE, OR GIVE RISES TO ANY LIABILITY OF DELL WHATSOEVER.

DELL assumes no responsibility for any errors that may appear in this document. DELL reserves the right to make changes in specifications and other information contained in this document without prior notice, and the reader should in all cases consult DELL to determine whether any such changes have been made.

PowerEdge is an U.S. registered trademark of Dell Inc.

Suse Linux Enterprsie Server and SLES are registered trademarks of SUSE.

CDH is a registered trademark of Cloudera.

Intel and Xeon are registered trademarks of Intel Corporation.

TPC Benchmark TPCx-HS is a trademark of the Transaction Processing Performance Council.



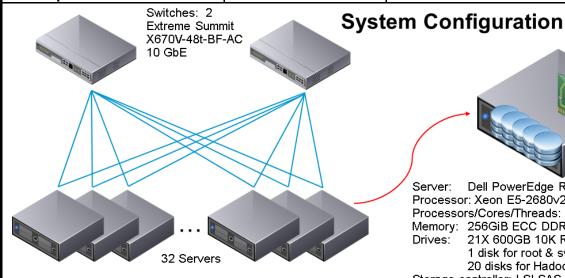
# **DELL** PowerEdge R720xd with Suse SLES 11 SP3

TPCx-HS Rev. 1.2.0 **TPC-Pricing Rev. 1.7.0** 

> **Report Date:** March 9, 2015

**Total System Cost TPCx-HS Performance Metric** Price/Performance 48,426.85 \$/HSph@30TB \$927,374 19.15 HSph@30TB

Apache Hadoop Compatible Software	Operating System	Other Software	System Availability Date
Cloudera CDH 5.3.0, HDFS API ver 2, Map Reduce API ver 1	Suse SLES 11 SP3	Java HotSpot 1.7.0_55	March 9, 2015



Total Servers: 32

Total Processors/Cores/Threads: 64/640/1280

Total Memory: 8192GiB

Total Number of Storage Drives: 672 Total Storage Capacity: 403.2TB



Server: Dell PowerEdge R720xd

Processor: Xeon E5-2680v2, 2.80GHz, 25MiB L3

Processors/Cores/Threads: 2/20/40 Memory: 256GiB ECC DDR3 1866 MHz 21X 600GB 10K RPM SAS 1 disk for root & swap

20 disks for Hadoop data Storage controller: LSI SAS 9207-8i

Network: Intel X540 DP 10GBASE-T (2 port, 10GbE)

Both NICs bonded Drivers: mpt2sas, ixgbe Suse SLES 11 SP3 Cloudera CDH 5.3.0

Total Glorage Supusity. 100.215	Cloudela CDI 1 3.5.0		
Physical Storage/Scale Factor	Scale Factor/Physical Memory		
13.44	3.41		
Cluste	er Configuration		
Total Servers	32X PowerEdge R720xd		
Total Processors/Cores/Threads	64/640/1280		
Total Memory	8192GiB		
otal Storage Capacity 403.2TB			
Server Configuration			
Processors	2X Intel Xeon E5-2680v2, 2.80GHz, 25MiB L3		
Memory	256GiB		
Storage Controller	Dell H220: LSI SAS9207-8i		
Storage Devices	21X 600GB 10K SAS SFF HDD (internal)		
Network Interface Intel X540 DP 10GBASE-T (2 port, 10GbE)			
Network Connectivity			
Network Switches	2X Extreme Summit X670V-48t-BF-AC		

DELL	
Description	
26XX Processors	
PM	
us On Site Service Initial Year	

#### Dell PowerEdge R720xd with Suse SLES 11 SP3

#### TPCx-HS Rev. 1.2.0 TPC-Pricing Rev. 1.7.0 Report Date March 9, 2015

48426.85

\$/HSph@30TB:

					march 5, 2	
Description	Part Number	Key	Unit Price			3 yr. Maint. Price
PowerEdge R720xd, Intel Xeon E-26XX Processors	210-ABMY	1	1591.01	32	50912.32	
PowerEdge R720 Motherboard, TPM	591-BBBP	1		32	0.00	
Dell Hardware Limited Warranty Plus On Site Service Initial Year	936-0967	- 1	117.14	32		3748.48
Non-Mission Critical: 4-Hour 7x24 On-site Service After Problem Diagnosis, 2 Year	000 7100		200.00			00011 50
Extended	936-7183	1	962.86	32		30811.52
ProSupport: 7x24 HW / SW Tech Support and Assistance, 3 Year	936-7263	1	1712.86	32		54811.52
Dell Hardware Limited Warranty Plus On Site Service Extended Year	939-3398	i	168.57	32		5394.24
Non-Mission Critical: 4-Hour 7x24 On-site Service After Problem Diagnosis, Initial Year	989-2611	i	180.00	32		5760.00
Dell ProSupport. For tech support, visit http://support.dell.com/ProSupport or call 1-800-	303-2011	'	100.00	02		3700.00
11 11 11 11	989-3439	1		32		0.00
945-3355						
On-Site Installation Declined	900-9997	1		32	0.00	
Proactive Maintenance Service Declined	926-2979	1		32	0.00	
PowerEdge R720 Shipping	331-4437	1		32	0.00	
Intel Ethernet X540 DP 10GBASE-T Server Adapter, Low Profile	430-4439	1	967.97	32	30975.04	
iDRAC7 Enterprise	421-5339	1	386.61	32	12371.52	
Broadcom 5720 QP 1Gb Network Daughter Card	430-4418	1	72.67	32	2325.44	
Chassis with up to 24, 2.5" Hard Drives	342-3566	- 1	668.47	32	21391.04	
No Bezel	313-0869	- 1		32	0.00	
Power Saving Dell Active Power Controller	330-5116	1		32	0.00	
No RAID for H310 (1-16 HDDs)	331-4533	i		32	0.00	
LSI 9207, Internal Passthrough Host Bus Adapter Card for R720 and R720 XD with 2.5in	001-000			02	0.00	
•	342-5964	1	280.03	32	8960.96	
HDDs						
Heat Sink for PowerEdge R720 and R720xd	331-4508	1		32	0.00	
Intel Xeon E5-2680v2 2.8GHz, 25M Cache, 8.0GT/s QPI, Turbo, HT, 10C, 115W, Max Mem	220 DOLLI	4	2266 27	22	72523.84	
1866MHz	338-BCUH	1	2266.37	32	12523.84	
DIMM Blanks for Systems with 2 Processors	317-8688	1		32	0.00	
Heat Sink for PowerEdge R720 and R720xd	331-4508	i		32	0.00	
Intel Xeon E5-2680v2 2.8GHz, 25M Cache, 8.0GT/s QPI, Turbo, HT, 10C, 115W, Max Mem	331-4300	'		02	0.00	
	338-BCUI	- 1	2266.37	32	72523.84	
1866MHz,2nd Proc						
16GB RDIMM, 1866MT/s, Standard Volt, Dual Rank, x4 Data Width	370-AAWL	1	363.36	512	186040.32	
1866MT/s RDIMMs	370-AAWM	1		32	0.00	
Performance Optimized	331-4428	1		32	0.00	
600GB 10K RPM SAS 6Gbps 2.5in Hot-plug Hard Drive	342-0847	- 1	502.89	672	337942.08	
Electronic System Documentation and OpenManage DVD Kit for R720 and R720xd	331-5914	1		32	0.00	
ReadyRails Sliding Rails With Cable Management Arm	331-4433	- 1	183.13		5860.16	
Dual, Hot-plug, Redundant Power Supply (1+1), 1100W	331-4607	1	474.79	32	15193.28	
Power Cord, NEMA 5-15P to C13, 15 amp, wall plug, 10 feet / 3 meter	310-8509	1		64	0.00	
SUSE Linux Enterprise Server, Non Factory Install, Requires License and Subscription	010 0000			• • •	*.**	
Selection	421-7145	1		32	0.00	
			007401		100000 00	
SuSe Enterprise Linux Server,1-2 Socket,3yr Subscription and Licensing, Physical	421-9362	1	3874.81	32	123993.92	included
No Media Required	421-5736	1		32	0.00	
Cloudera Enterprise Basic Edition, Capacity License, 24X7, Subscription (per TB, per	A0400E67	4	170.00	1150	205056.00	ام مامیدام مز
year) for the Basic Edition of the Cloudera Enterprise platform.*	A8182567	1	178.00	1152	205056.00	included
ĎELĹ DISCOUNT 30%		1			-343820.93	-30157.73
Dell Quote number: 702936817		i			0 10020.00	00101.10
		- '				
Extreme Summit X670V-48t-BF-AC	17202	2	25995.00	2	51990.00	
EXTREME DISCOUNT hardware 35%	17202		20000.00	2	-18196.50	
Extreme support: EW 4hr AHR-17202	97007-17202	2 2	10920.00	2	-10130.50	21840.00
EXTREME DISCOUNT support 15%	31001-11202	2	10320.00			
Extreme discoont support is w Extreme quote number: VMwareCL102614 02						-3276.00
Extreme quote number. ViviwareoE102014 02		2				
CotCo notab applie 100 BIME 7tt (Inc 1006 angress)	4447040		11.00	٦.	051.00	
Cat6a patch cable 10G RJ45 7ft (Inc 10% spares)	1117918	3	11.99	71	851.29	
CPI Adjustable ServerRack - 51Ü	1246776	3	614.99	2	1229.98	
Acer - LED monitor - 18.5" (Inc 2 spares)	2978003	3	87.99	3	263.97	
Logitech USB KB/Mouse (Inc 2 spares)	2124292	3	17.99	3	53.97	
				Total	838441.54	88932.03
			Thr	ee-year co	st of ownership:	927374
Notes:					HSph@30TB:	19.15
*384TB Hadoon data storage X.3 years: guantity=1152						

Notes: \*384TB Hadoop data storage X3 years: quantity=1152 Price Key:
1 - Dell, Brian Bassett (Brian\_Bassett@Dell.com)
2 - Extreme, Randy Norman (morman@extremenetworks.com)
3 - CDW

Audited by Doug Johnson, InfoSizing Inc. (www.sizing.com)

"Prices used in TPC benchmarks reflect the actual prices a customer would pay for a one-time purchase of the stated components. Individually negotiated discounts are not permitted. Special prices based on assumptions about past or future purchases are not permitted. All discounts reflect standard pricing policies for the listed components. For complete details, see the pricing sections of the TPC benchmark specification. If you find that the stated prices are not available according to these terms, please inform the TPC at pricing@tpc.org. Thank you."



# DELL PowerEdge R720xd with Suse SLES 11 SP3


TPCx-HS Rev. 1.2.0 TPC-Pricing Rev. 1.7.0

Report Date: March 9, 2015

# **Numerical Quantities Summary**

Measurement Results for Performance Run				
Scale Factor	30TB			
Run Start Time	2015/01/07 01:17:32			
Run End Time	2015/01/07 02:51:26			
Run Elapsed Time	5637.000			
Start of HSGen	2015/01/07 01:17:32			
End of HSGen	2015/01/07 01:35:22			
HSGen Time	1072.006			
Start of HSSort	2015/01/07 01:35:25			
End of HSSort	2015/01/07 02:39:19			
HSSort Time	3834.457			
Start of HSValidate	2015/01/07 02:39:22			
End of HSValidate	2015/01/07 02:51:26			
HSValidate Time	725.668			

Measurement Results for Repeatability Run			
Scale Factor	30TB		
Run Start Time	2015/01/06 23:41:35		
Run End Time	2015/01/07 01:15:25		
Run Elapsed Time	5632.000		
Start of HSGen	2015/01/06 23:41:35		
End of HSGen	2015/01/06 23:59:40		
HSGen Time	1086.483		
Start of HSSort	2015/01/06 23:59:43		
End of HSSort	2015/01/07 01:03:19		
HSSort Time	3817.509		
Start of HSValidate	2015/01/07 01:03:24		
End of HSValidate	2015/01/07 01:15:25		
HSValidate Time	722.362		



# DELL PowerEdge R720xd with Suse SLES 11 SP3

TPCx-HS Rev. 1.2.0 TPC-Pricing Rev. 1.7.0

Report Date: March 9, 2015

Run re	port f	or Pe	rforma	ance	Run
--------	--------	-------	--------	------	-----

\_\_\_\_\_

TPCx-HS Performance Metric (HSph@SF) Report

Test Run 2 details: Total Time = 5637 Total Size = 300000000000 Scale-Factor = 30.0000

TPCx-HS Performance Metric (HSph@SF): 19.1595

\_\_\_\_\_

#### Run report for Repeatability Run

\_\_\_\_\_\_

TPCx-HS Performance Metric (HSph@SF) Report

Test Run 1 details: Total Time = 5632 Total Size = 300000000000 Scale-Factor = 30.0000

TPCx-HS Performance Metric (HSph@SF): 19.1766

\_\_\_\_\_

# Table of Contents

Abstract	1
CLAUSE 1: GENERAL ITEMS	2
1.1 Test Sponsor	
1.2 Parameter Settings	
1.3 Disclosure Requirements	
1.4 Measured and Priced Configurations	2
1.5 Distribution of Data	
1.6 Software Components	4
1.7 Distributed Files System	4
1.8 Map/Reduce	4
CLAUSE 2: WORKLOAD RELATED ITEMS	5
2.1 Scripts	
2.2 Version Number and Checksums	
2.3 Run Report	
2.4 Benchmark Kit changes	
CLAUSE 3: SUT RELATED ITEMS	7
3.1 Data Storage and Memory Ratios	
CLAUSE 4: PERFORMANCE METRICS	8
CLAUSE 8: AUDITOR-RELATED ITEMS	9
Auditor's Report	
SUPPORTING FILES1	2
PRICE QUOTATIONS	13

#### **Abstract**

This report document the methodology and results of the TPC Benchmark TPCx-HS test conducted on a cluster of 32 PowerEdge R720xd Servers using Cloudera CDH 5.3.0 in conformance with the requirements of the TPCx-HS Benchmark Specification. Each Server was with Suse SLES 11 SP3.

**Measured Configuration** 

Hardware	Virtualization	Operating System
32X Dell PowerEdge R720xd with 10-core 2.80GHz Intel Xeon E5 2680v2 21x 600 GB 10K RPM HDDs	none	Suse SLES 11 SP3

#### **TPCx-HS metrics**

Total System Cost	HSph@30TB	\$/HSph@30TB	Availability Date
\$927,374	19.15	\$48,426.85	March 9, 2015

The Transaction Processing Performance Council (TPC) developed the TPCx-HS Benchmark. The TPC was founded to define transactions processing benchmarks and to disseminate objective, verifiable performance data to the industry.

In order to verify compliance to the TPCx-HS benchmark specification, Doug Johnson audited the benchmark configuration, environment and methodology used to produce and validate the test results, and the pricing model used to calculate the price/performance.

#### **CLAUSE 1: GENERAL ITEMS**

#### 1.1 Test Sponsor

7.4.1 A statement identifying the benchmark sponsor(s) and other participating companies must be provided.

DELL is the sponsor of this TPC Benchmark<sup>TM</sup> TPCx-HS result. Testing was performed with the involvement of VMware.

#### 1.2 Parameter Settings

7.4.2 Settings must be provided for all customer-tunable parameters and options that have been changed from the defaults found in actual products, including but not limited to:

- Configuration parameters and options for server, storage, network and other hardware component incorporated into the pricing structure;
- Configuration parameters and options for operating system and file system component incorporated into the pricing structure;
- Configuration parameters and options for any other software component incorporated into the pricing structure.
- Compiler optimization options.

**Comment 1**: In the event that some parameters and options are set multiple times, it must be easily discernible by an interested reader when the parameter or option was modified and what new value it received each time.

**Comment 2**: This requirement can be satisfied by providing a full list of all parameters and options, as long as all those that have been modified from their default values have been clearly identified and these parameters and options are only set once.

The parameters and options used to configure the components involved in this benchmark are contained in the supporting files.

### 1.3 Disclosure Requirements

7.4.3 Explicit response to individual disclosure requirements specified in the body of earlier sections of this document must be provided.

Not applicable.

### 1.4 Measured and Priced Configurations

7.4.4 Diagrams of both measured and priced configurations must be provided, accompanied by a description of the differences. This includes, but is not limited to:

- Total number of nodes used
- Total number and type of processors used/total number of cores used/total number of threads used (including sizes of L2 and L3 caches);
- Size of allocated memory, and any specific mapping/partitioning of memory unique to the test:
- Number and type of disk units (and controllers, if applicable);
- Number of channels or bus connections to disk units, including their protocol type;
- Number of LAN (e.g., Ethernet) connections and speed for switches and other hardware components physically used in the test or are incorporated into the pricing structure;
- Type and the run-time execution location of software components.

The following sample diagram illustrates a measured benchmark configuration using Ethernet, an external driver, and four processors each with two cores and four threads per node in the SUT. Note

that this diagram does not depict or imply any optimal configuration for the TPCx-HS benchmark measurement.

Depending on the implementation of the SUT the Name Node, Job Tracker, Task Tracker, Data Nodes etc or the functional engivelents must be specified in the diagram.

**Comment**: Detailed diagrams for system configurations and architectures can vary widely, and it is impossible to provide exact guidelines suitable for all implementations. The intent here is to describe the system components and connections in sufficient detail to allow independent reconstruction of the measurement environment. This example diagram shows homogeneous nodes. This does not preclude tests sponsors from using heterogeneous nodes as long as the system diagram reflects the correct system configuration.

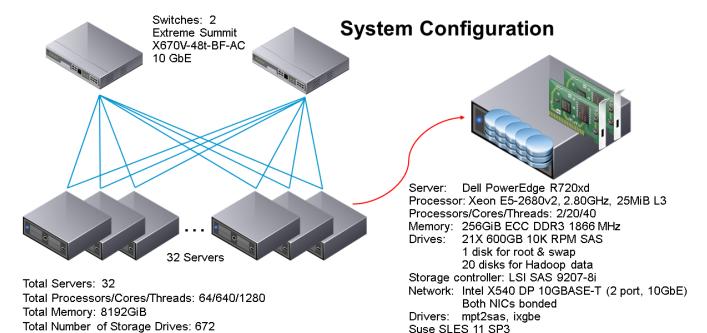
The System Under Test (SUT) comprises 32X DELL PowerEdge R720xd Servers and 2X Extreme Summit X670V-48t-BF-AC ethernet switches, depicted in the next diagram. The servers are named cirrus1 through cirrus32. Each Server consists of:

- 2X 2.80GHz Intel ® Xeon E5-2680v2 Processors, each with a 25MiB L3 cache and 10X 256KiB L2 caches (one per core), Hyper-Threading enabled, 40 total hardware threads
- 256GiB ECC DDR3 1866 MHz RAM
- Local storage controller: Dell H220, LSI SAS9207-8i, Internal Passthrough Host Bus Adapter, FW version 18, x8 PCI Express 3.0
- Intel Ethernet X540 DP 10GBASE-T: 2-port 10GbE, each port connected to one of the switches
- 21X 600GB 10K SAS 6Gbps HDD.

Total Storage Capacity: 403.2TB

Each Server has Suse SLES 11 SP3 installed natively in a partition on the "root" disk. Log files are written to this partition. The root disk also holds the swap partition. The other 20 disks are configured with a single partition each which is formatted with XFS. These are used for all Hadoop data except the log files. The two network ports are bonded together in Linux.

There are no differences between the priced and measured configurations.



Cloudera CDH 5.3.0

#### 1.5 Distribution of Data

7.4.5 The distribution of dataset across all media must be explicitly described using a format similar to that shown in the following example for both the tested and priced systems.

Table 1.5.1: Layout Description. Measured and priced configurations are the same.

Server	Physical Disk Drive	Description of Content
cirrus1–cirrus17,	0	Operating system, root, swap
cirrus20-cirrus32	1-20	HDFS data, temp data
	0	Operating system, root, swap
cirrus18	1	Secondary NameNode data, HDFS data, temp data
	2-20	HDFS data, temp data
	0	Operating system, root, swap
cirrus19	1	JobTracker and NameNode data
	2-20	Unused

#### 1.6 Software Components

7.4.6 The distribution of various software components across the system must be explicitly described using a format similar to that shown in the following example for both the tested and priced systems.

Table 1.6: Distribution of Software Components. Measured and priced configurations are the same.

Server	Software Component(s)
cirrus1–cirrus17, cirrus20–cirrus32	DataNode, TaskTracker
cirrus18	DataNode, TaskTracker, Secondary NameNode
cirrus19	JobTracker, NameNode, benchmark driver

#### 1.7 Distributed Files System

7.4.7 Distributed file system implementation (e.g. Apache HDFS, Red Hat Storage, IBM GPFS, EMC Isilon OneFS) and corresponding Hadoop File System API version must be disclosed.

Apache HDFS version 2 was used. This is the only version of HDFS supported by CDH 5.3.0.

#### 1.8 Map/Reduce

7.4.8 Map/Reduce implementation (e,g. Apache Map/Reduce, IBM Platform Symphony) and corresponding version must be disclosed.

Apache Map/Reduce version 1 was used, as indicated by the parameter mapreduce.framework.name=classic in mapred-site.xml (included in the supporting files).

#### **CLAUSE 2: WORKLOAD RELATED ITEMS**

#### 2.1 Scripts

7.5.1 Script or text used to set for all hardware and software tunable parameters must be reported.

The tunable parameters involved in this benchmark are contained in the supporting files.

#### 2.2 Version Number and Checksums

7.5.2 Version number of TPCx-HS kit and checksum for HSGen, HSSort and HSValidate Programs must be reported.

Version number of the kit used is 1.2.0 md5sum checksums of the kit files:

58c13ddb98a2d1228f2df10f4a087a71 16242f64ecbf2eb6cfccf6a3490a113f 4ceaefc51c698c0733b57244b7760808 BigData\_cluster\_validate\_suite.sh

TPCx-HS-master.sh TPCx-HS-master.jar

#### 2.3 Run Report

7.5.3 The run report generated by TPCx-HS benchmark kit must be reported.

The full output file is given in the supporting files. The summary lines of the 2 runs from that file are:

TPCx-HS Performance Metric (HSph@SF) Report

Test Run 1 details: Total Time = 5632 Total Size = 300000000000 Scale-Factor = 30.0000

TPCx-HS Performance Metric (HSph@SF): 19.1766

\_\_\_\_\_

\_\_\_\_\_

TPCx-HS Performance Metric (HSph@SF) Report

Test Run 2 details: Total Time = 5637 Total Size = 300000000000 Scale-Factor = 30.0000

TPCx-HS Performance Metric (HSph@SF): 19.1595

\_\_\_\_\_\_

#### 2.4 Benchmark Kit changes

The file TPCx-HS-master.sh was changed to correct the version number and renamed TPCx-HS-master-fixver.sh. The checksum of the modified file is as follows:

50bfa0b6afabba3b1438b60ee315499b TPCx-HS-master-fixver.sh

The difference between the new and original files is as follows:

```
--- TPCx-HS-master.sh 2015-01-10 20:36:13.000000000 -0800  
+++ TPCx-HS-master-fixver.sh 2015-01-10 20:39:13.000000000 -0800  
@ -54 +54 @ @  
-TPCx-HS version 1.1.2  
+TPCx-HS version 1.2.0  
@ @ -189 +189 @ @  
-echo -e "${green} TPCx-HS Version 1.1.2 ${NC}" | tee -a ./TPCx-HS-result-"$prefix".log  
+echo -e "${green} TPCx-HS Version 1.2.0 ${NC}" | tee -a ./TPCx-HS-result-"$prefix".log
```

#### **CLAUSE 3: SUT RELATED ITEMS**

#### 3.1 Data Storage and Memory Ratios

7.6.1 The data storage ratio must be disclosed. It is computed by dividing the total physical data storage present in the priced configuration (expressed in TB) by the chosen Scale Factor as defined in Clause 4.1. Let r be the ratio. The reported value for r must be rounded to the nearest 0.01. That is, reported value=round(r,2). For example, a system configured with 96 disks of 1TB capacity for a 1TB Scale Factor has a data storage ratio of 96.

Each disk is 600GB = 0.6TB. Total physical data storage is 32 servers X 21 disks X 0.6TB = 403.2TB. Scale factor is 30TB.

Data storage ratio is 403.2/30 = 13.44.

7.6.2 The Scale Factor to memory ratio must be disclosed. It is computed by dividing the Scale Factor by the total physical memory present in the priced configuration (see clause 3). Let r be this ratio. The reported ratio must be rounded to the nearest 0.01. That is, reported value=round(r,2). For example, a system configured with 1TB of physical memory for a 10TB Scale Factor has a memory ratio of 10.00.

Memory per host is 256GiB = 274.878GB = 0.274878TB. Total physical memory is 32 servers X 0.274878TB = 8.796TB. Scale factor is 30TB. Scale Factor to memory ratio is 30/8.796 = **3.41**.

#### **CLAUSE 4: PERFORMANCE METRICS**

- 7.7.1 The HSGen time must be disclosed for Run1 and Run2.
- 7.7.2 The HSSort time must be disclosed for Run1 and Run2.
- 7.7.3 The HSValidate time must be disclosed for Run1 and Run2.
- 7.7.4 Both HSDataCheck times must be disclosed for Run1 and Run2.
- 7.7.5 The performance metric (HSph@SF) must be disclosed for Run1 and Run2. Price-performance metric (\$/HSph@SF) must be disclosed for the performance run. See Clause 2.3 and Clause 4.

Table 5.1: Elapsed times, performance and price-performance metrics.

	Run1 (repeatability)	Run2 (performance)
HSGen	1086.483	1072.006
HSDataCheck	3.000	3.000
HSSort	3817.509	3834.457
HSDataCheck	5.000	3.000
HSValidate	722.362	725.668
HSph@30TB	19.1766	19.1595
\$/HSph@30TB		\$48,426.85

# **CLAUSE 8: AUDITOR-RELATED ITEMS**

#### **Auditor's Report**

The auditor's agency name, address, phone number, and Attestation letter with a brief audit summary report indicating compliance must be included in the full disclosure report. A statement should be included specifying who to contact in order to obtain further information regarding the audit process.





Brian Bassett Primary TPC Representative, Dell Inc. 1 Dell Way Round Rock, Texas 78682

March 6, 2015

I verified the TPC Express Benchmark<sup>TM</sup> HS v1.2.0 performance of the following configuration:

Platform: Dell 32-Node PowerEdge R720xd

Operating System: Suse SLES 11 SP3
Apache Hadoop Cloudera CDH 5.3.0

Compatible Software:

The results were:

Performance Metric 19.15 HSph@30TB

Run Elapsed Time 5637.00 Seconds

Cluster 32 x Dell PowerEdge R720xd Servers (each with)

CPUs 2 x Intel Xeon Processor E5-2680 v2 (2.80 GHz, 10-core, 25 MB L3)

Memory 256 GiB

Storage Qty Size Type

21 600 GB 10K rpm SAS HDD

In my opinion, these performance results were produced in compliance with the TPC requirements for the benchmark.

The following verification items were given special attention:

- All TPC-provided components were verified to be v1.2.0
- No modifications were made to any of the Java code
- Any and all modifications to shell scripts were reviewed for compliance
- All checksums were validated for compliance
- The generated dataset was properly scaled to 30TB
- The generated dataset and the sorted dataset were replicated a minimum of 3-ways

531 CRYSTAL HILLS BLVD . MANITOU SPRINGS, CO 80829 . 719-473-7555 . WWW.SIZING.COM

- The elapsed times for all phases and runs were correctly measured and reported
- . The Storage and Memory Ratios were correctly calculated and reported
- The system pricing was verified for major components and maintenance
- The major pages from the FDR were verified for accuracy

Additional Audit Notes:

None.

Respectfully Yours,

Doug Johnson, Auditor

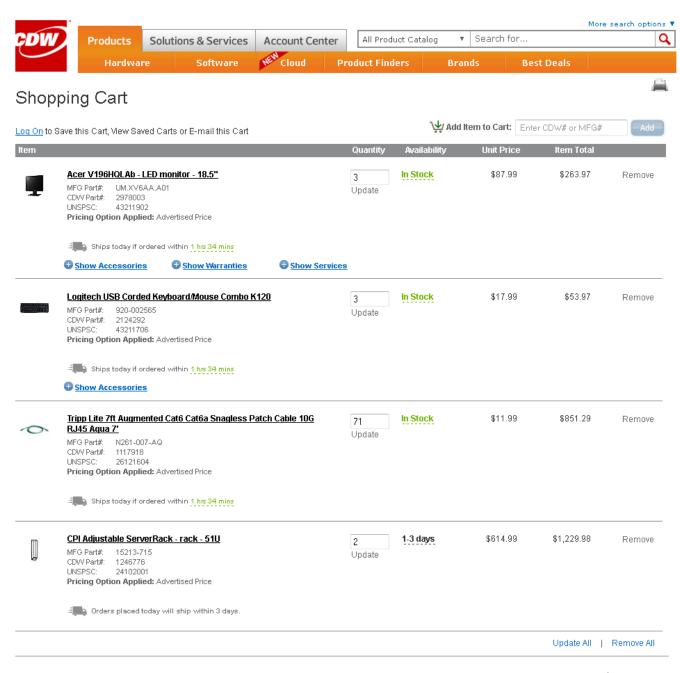
François Raab, President

# **SUPPORTING FILES**

The following table describes the files contained in the supporting files archive.

Clause	Description	Location				
	Parameters and options used to configure Hadoop	supporting_files_native_30TB/Clause_1/Hadoop				
Clause 1	Parameters and options used to configure the Linux OS	supporting_files_native_30TB/Clause_1/OS				
Clause 2	Configuration scripts, run report	supporting_files_native_30TB/Clause_2				
Clause 3	System configuration details	supporting_files_native_30TB/Clause_3				

#### PRICE QUOTATIONS



Subtotal: \$2,399.21

Tax and shipping will be calculated in checkout.

Lease Option (\$74.86 /month)



Name: Chuck Lintell
Company: VMware

Randy Norman: (408)-391-7487 Payment Terms: Net 30 Shipping FOB Origin Email: rnorman@extremenetworks.com

Quote Number: VMwareCL102614 02

Date: 05-Mar-15 Quote Expiration: 03-Jun-15

This quote is governed solely by the master purchase agreement in effect between purchaser and Extreme if any, or in the absence of a master purchase agreement, by Extreme Networks standard Terms and Conditions of Sale and Service a copy of which is attached hereto. Extreme Networks hereby rejects any customer terms and conditions. Extreme Networks Standard Terms and Conditions shall govern and apply notwithstanding any terms to the contrary on customer's purchase order

Products (Hardware and Software)								
Line#	Part #	Part Name	Description	Qty	List Price	Extended List	Unit Net	Extended Net
1	17202	Summit X670V-48t-BF-AC	48 10GBASE-T , 4 10GBASE-X (unpopulated and shared with 4 ports of the 48 10GBase-T ports), one VIM4 slot (unpopulated), ExtremeXOS Advanced Edge License, 2 Back-to-Front 550W AC power supplies, Back-to-Front airflow fans, Trade Agreement Act compli	2	\$25,995.00	\$51,990.00	\$16,896.75	\$33,793.50
TOTAL PRODUCT COST \$51,990.00 \$33,793.50								

Services (Maintenance and Support, Training, and PSP)									
Line #	Part #	Part Name	Description	Qty	Years	List Price	Extended List	Unit Net	Extended Net
1	97007-17202	EW 4hr AHR-17202	EW 4hr AHR-17202	2	3.00	\$10,920.00	\$21,840.00	\$9,282.00	\$18,564.00
Total Service and Training Cost \$21,840.00 \$					\$18,564.00				

TOTAL		
Products	\$51,990.00	\$33,793.50
Services	\$21,840.00	\$18,564.00
GRAND TOTAL	\$73,830.00	\$52,357.50

NOTE: Applicable Taxes and Shipping Costs not reflected in above quote. Shipping will be extra based on desired method of freight

#### ExtremeWorks Professional Services:

- Professional Services support available from Extreme Networks on a custom quote basis.
- Suggested Professional Services activities include: Comprehensive Installation, Managed Deployment, etc.
- Firm Professional Services quotes available upon definition of total project requirements.